### **CARIBOO ACTION TEAM**

JUNE 9, 2016

#### **Communities That Care** Community Profile Development Williams Lake Data



Foundations and principles of communities that care

Prevention-science research used to promote positive youth development and prevent youth behavior problems

- Community engagement and ownership of the process
- Data driven decision making based on unique factors in a community
- Focuses on outcomes to ensure accountability for resources

# Research based predictors of problem behaviour


Risk factors are predictive of higher levels of:
adolescent substance abuse
delinquency (crime)
teen pregnancy
school drop-out
violence
depression/anxiety



# Protective factors buffer young people's exposure to risk.

RISK FACTORS	Substance Abuse	Delinquency	Teen Pregnancy	School Drop-out	Violence	Depression & Anxiety
Community						
Availability of drugs	~				~	
Availability of firearms		1			1	
Community laws & norms favourable toward drug use, firearms and crime	~	~			~	
Media portrayals of violence			]]		~	
Transitions and mobility	~	~		~	Lan	~
Low neighbourhood attachment and community disorganization	~	~			~	
Extreme economic deprivation	~	~	~	~	~	
Family	1					
Family history of the problem behaviour	~	*	~	~	~	~
Family management problems	~	~	~	~	~	~
Family conflict	~	~	~	~	~	~
Favourable parental attitudes to, and involvement in the problem behaviour	~	~			~	
School						
Academic failure beginning in late elementary school	~	~	*	~	~	1
Lack of commitment to school	~	~	~	~	~	
Peer and Individual						
Early and persistent antisocial behaviour	~	~	~	~	~	~
Rebelliousness	~	1		~	[	
Friends who engage in the problem behaviour	~	*	~	~	~	
Gang involvement	~	~			~	
Favourable attitudes toward the problem behaviour	~	~	~	~		
Early initiation of the problem behaviour	~	~	~	~	~	i.
Constitutional factors	1	1			1	1

### Children and Youth in Williams Lake



Communities That Care is concerned with ALL children and youth in our community, from infants right up to their transition to adulthood.

Children 6-18 spend a lot of time in school...

...but they live in **FAMILIES** and **COMMUNITIES!** 



### 3100 students in school

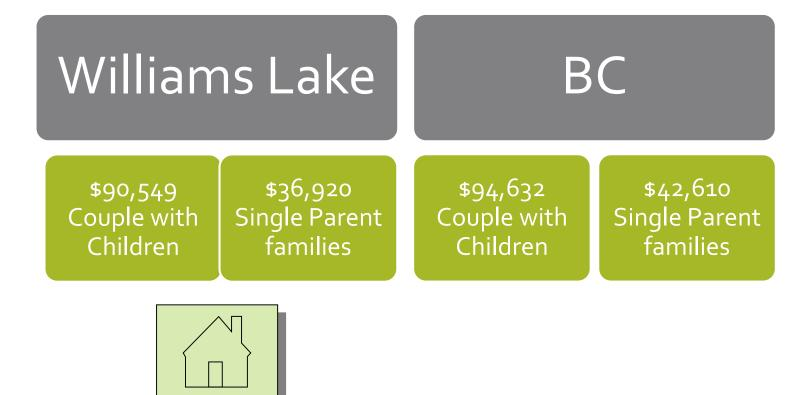
d e

(30% Aboriginal)





## Median Income



37%

Renters pay >30% of household income for shelter

### Child Poverty






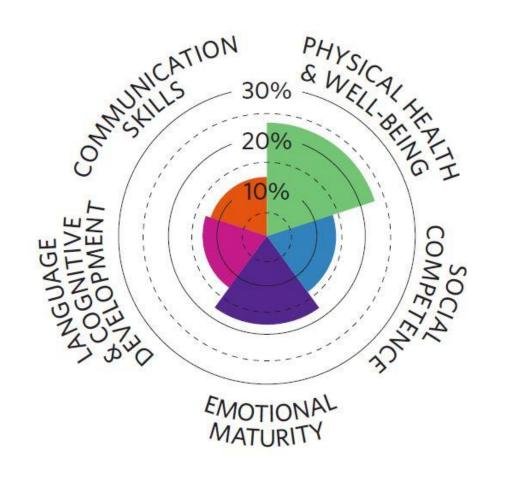
BC

Children 0-17 Children 0-5 Williams Lake

## Early Childhood Vulnerability

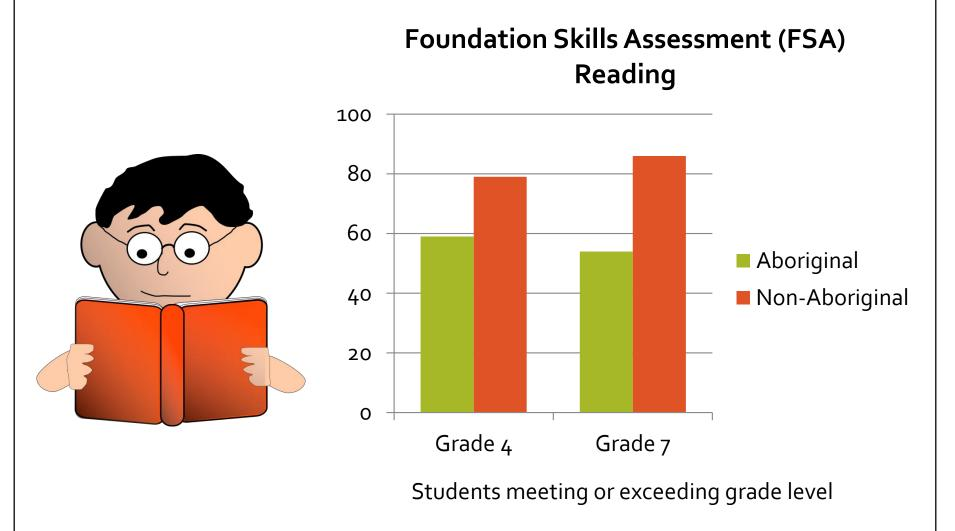


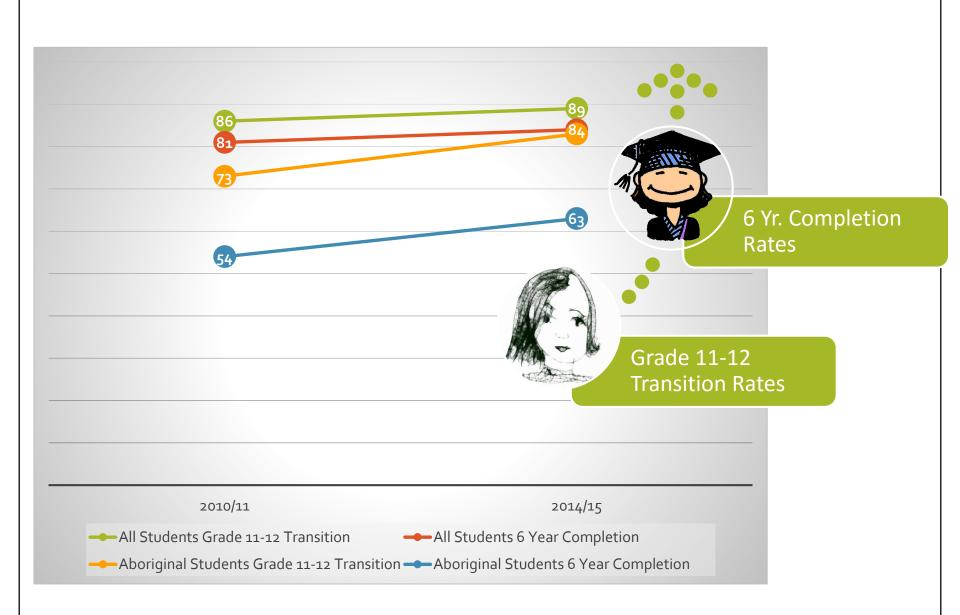
### EDI Wave 5 (2011/12 and 2012/13)





### Academic Skills



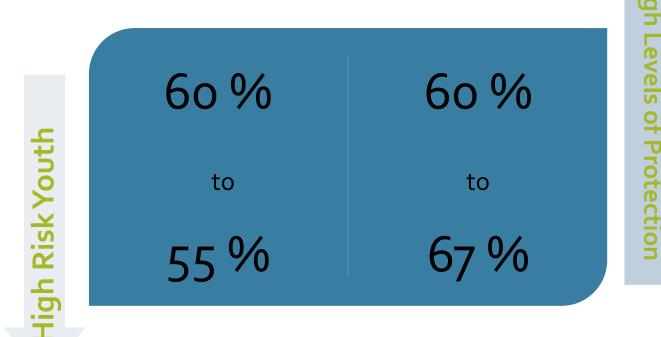


### Youth Crime



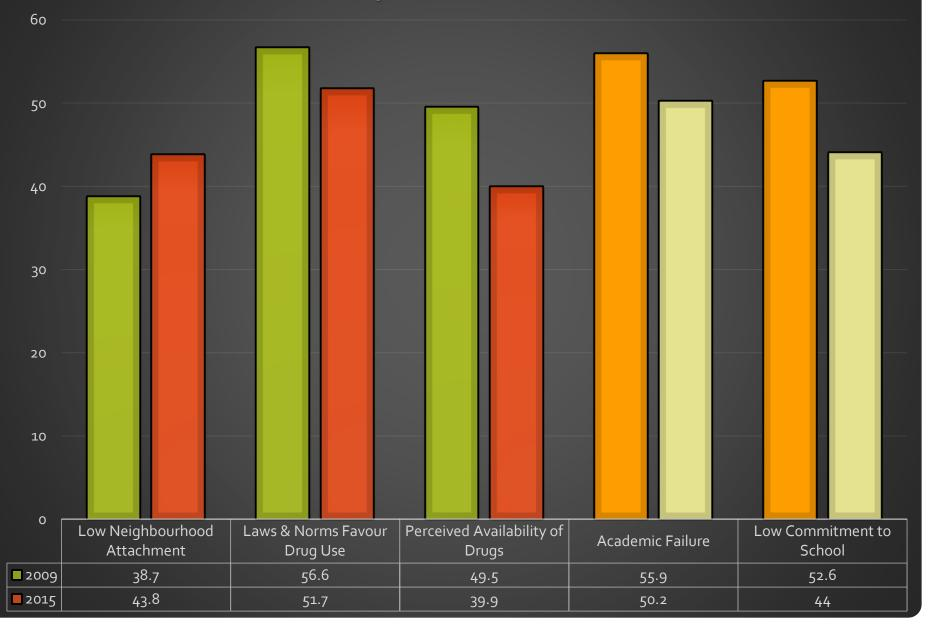
BC's Youth crime rate is same as ours (2009-11 average)

### Prevention Needs Assessment Survey Results

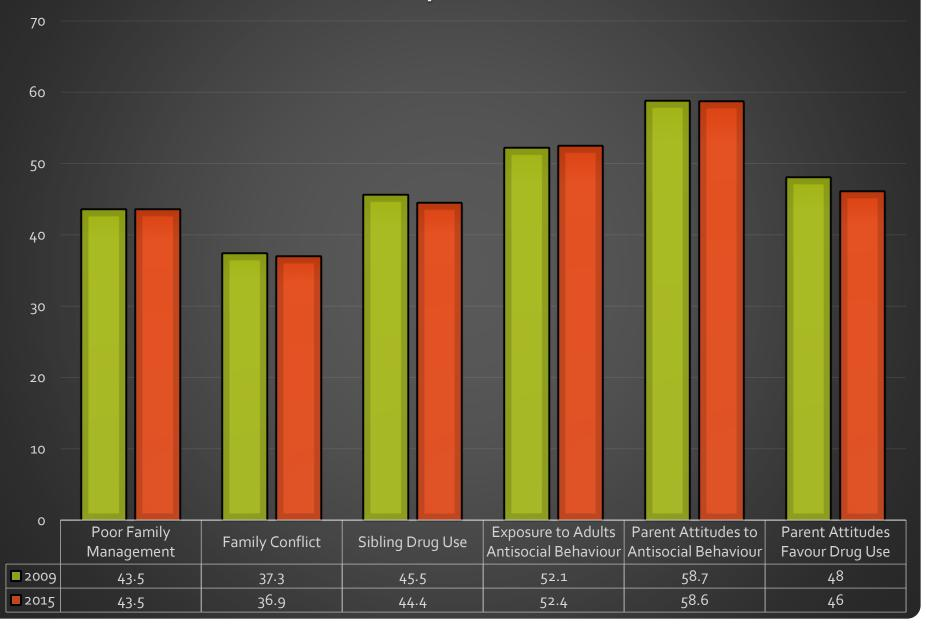




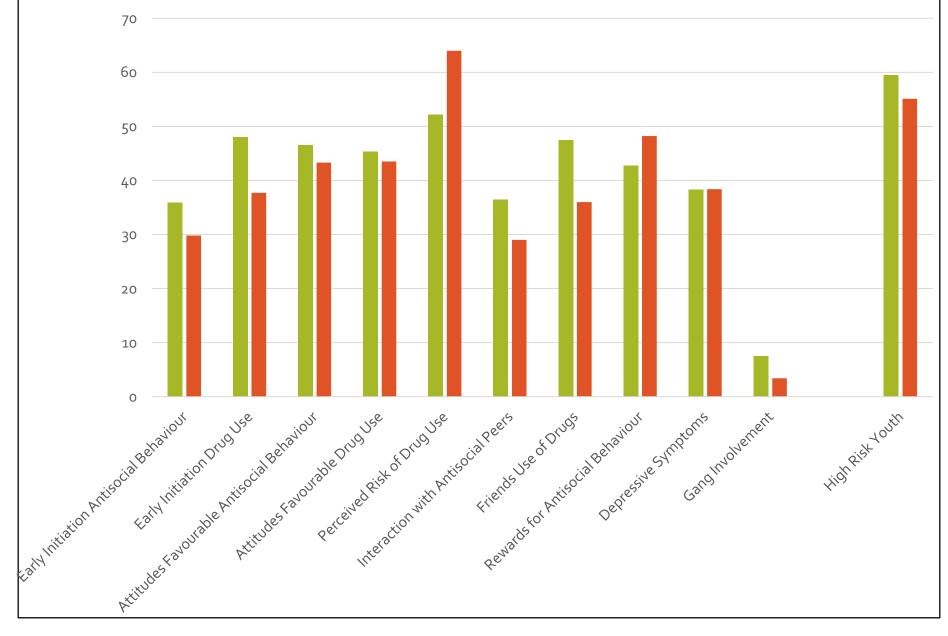
Risk Factor Profile – All Grades Community and School Domains



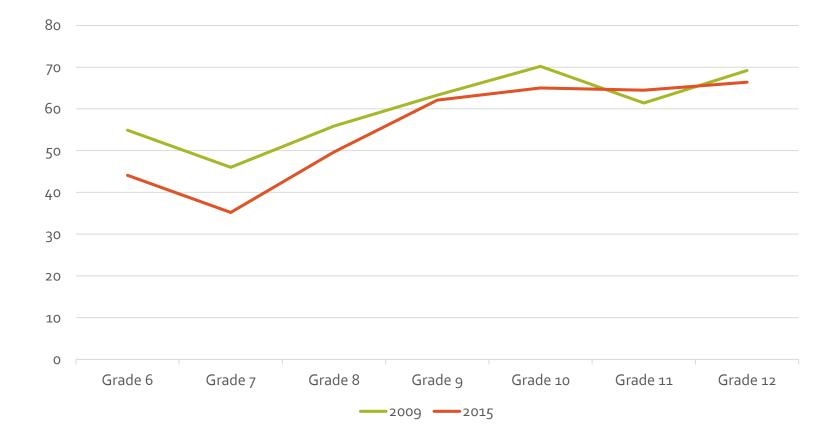
#### Risk Factor Profile – All Grades Family Domain



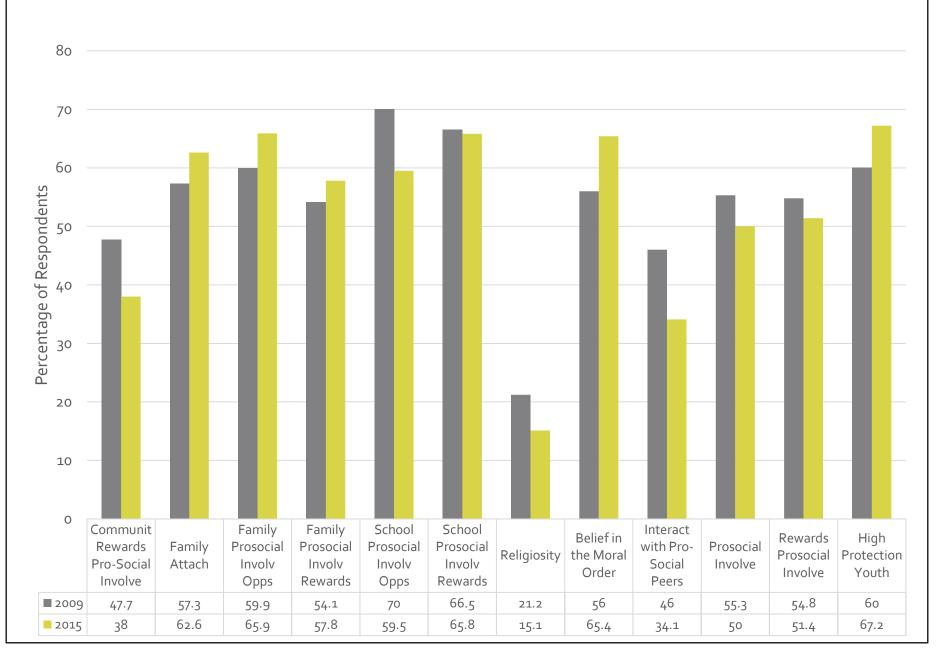
#### Risk Factor Profile – All Grades Individual/Peer Domain



### Students at High Risk



#### Protective Factor Profile – All Grades




### Students with High Protection



### Anti-social behaviour

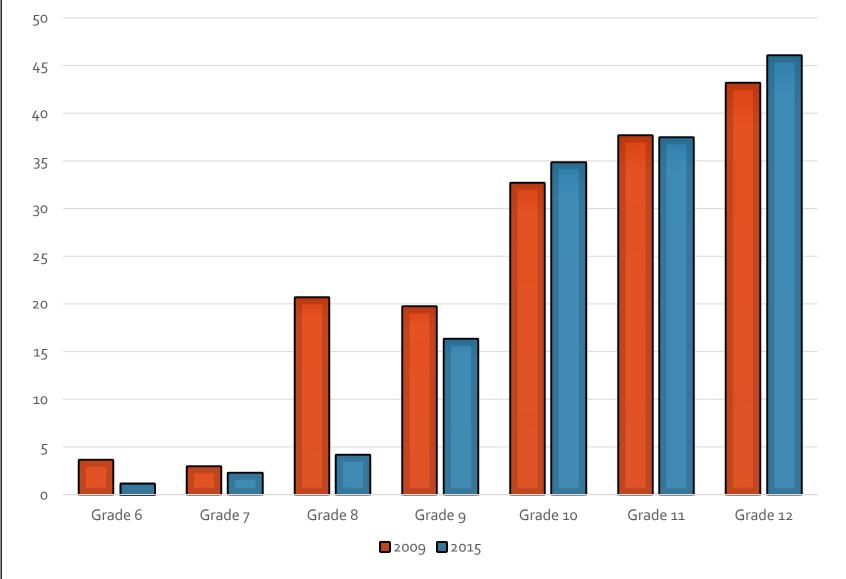


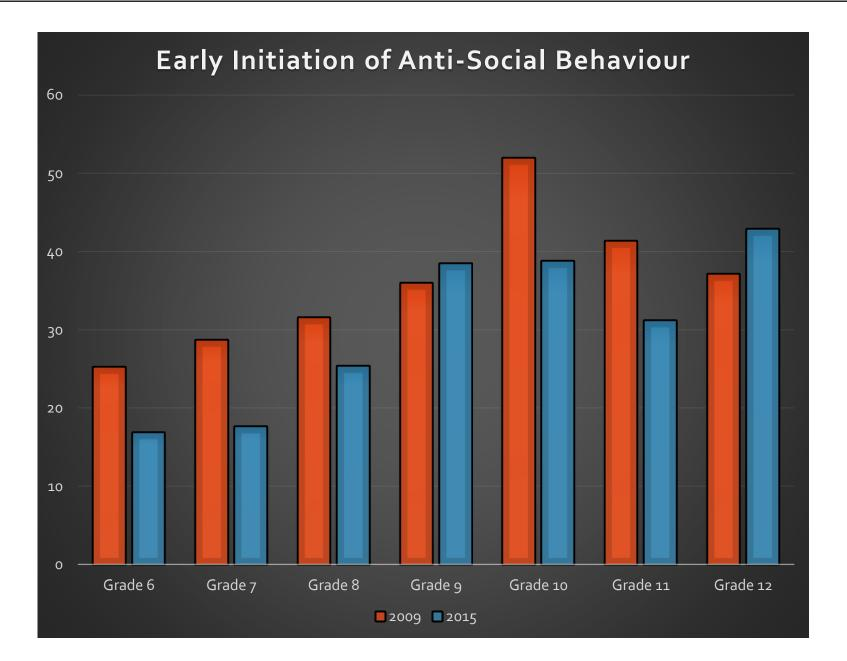
Attacked someone intending to hurt them



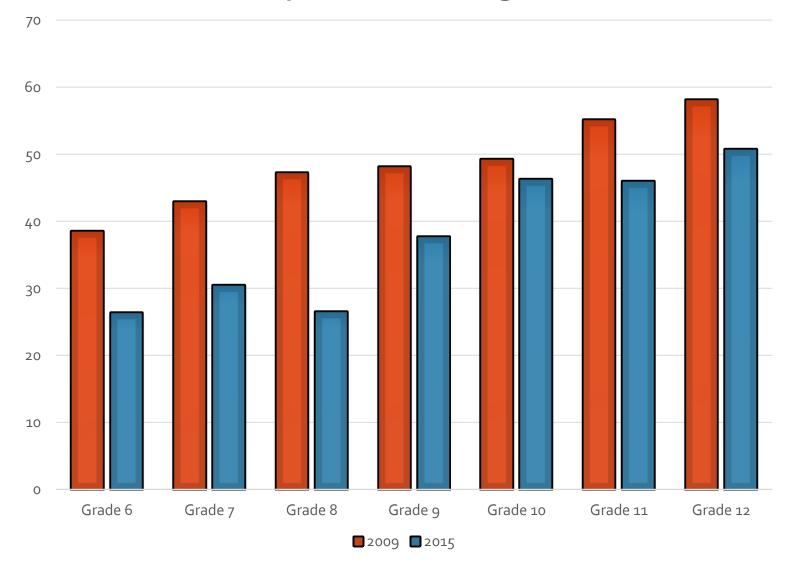
Gang involvement

#### **Binge Drinking**





#### Early Initiation of Drug Use

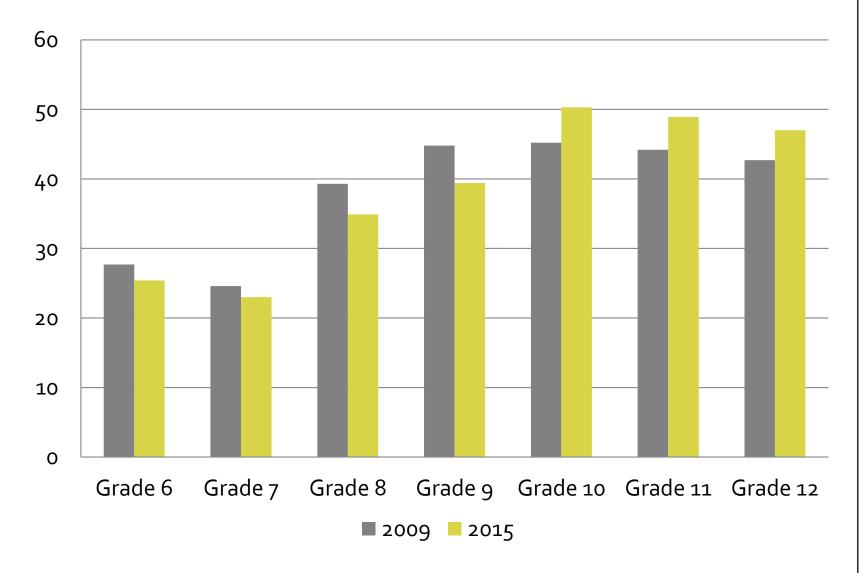


### **Depressive Symptoms**

Grades 6-9 Improved slightly Grades 10-12 slightly worse (~5%)

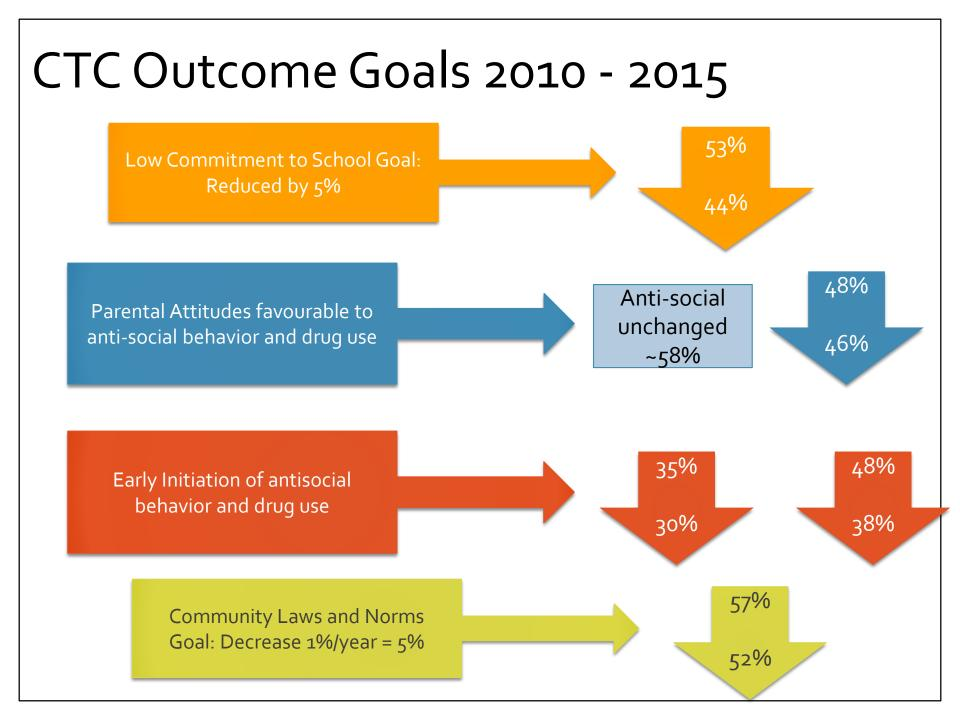
50% of Grade 10 students

### **Depressive Symptoms**



### Additional Questions

- 22% of students have witnessed another student being bullied
- 21 % have frequently intervened
- 20% of students have indicated one or more incidents of self-harm
- 18% do NOT have an adult in their life they can ask for help
- 18 % have witnessed serious violence between members of their family
- 9% have skipped meals once a month or more due to lack of money for food



### 2009 Benchmarks – Youth Behaviour

Indicators	2009 Benchmark	2015 Benchmark
<b>Substance Use:</b> Grade 8 Students – Used alcohol in past 30 days Grade 8 Students – Binge drinking	31.5% 20.6%	15.5% 4.1%
<b>Violence:</b> Attacked a person with intent to harm (all grades)	14.5%	5.4%
<b>School Completion:</b> Completion of grade 12 within 6 years (all students) Completion of grade 12 within 6 years (Aboriginal)	81% 54%	84% 63%
<b>Depression &amp; Anxiety:</b> Depressive Symptoms (all grades	38%	unchanged
Youth Crime: Number of incidents	335	245
Teen Pregnancy: Per thousand population	23.9	No longer reported